MAN Energy Solutions Future in the making




MAN L21/31DF-M GenSet

The MAN methanol-fuelled engine is a compact and reliable power source designed to run on methanol, heavy fuel oil (HFO), and most biofuels.

With its outstanding load-step capabilities and extremely long time between overhauls (TBO), this engine is ideal for many different applications.

Benefits at a glance

- Can operate on methanol and biofuels
- Long time between overhauls
- No unscheduled maintenance and repair work
- Low fuel and lube oil consumption while fulfilling legal emission limits
- Short installation length
- State-of-the-art SaCoS automatic controller



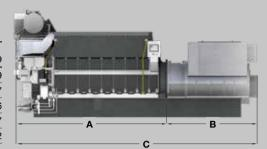
Fourstroke marine systems

MAN L21/31DF-M

GenSet

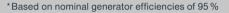
Dimensions

Cyl. No.		5	6	7	8	9
A	mm	3,504	3,859	4,214	4,624	4,979
В	mm	1,995	2,047	2,027	2,577	2,657
С	mm	5,499	5,906	6,241	7,201	7,636
н	mm	3,074	3,161	3,161	3,267	3,267
Dry mass	t	22.2	25.7	29.2	32.7	36.2



Output

Speed	rpm	1,000	1,000	900	900
Frequency	Hz	50	50	60	60
		Eng.	Gen.*	Eng.	Gen.*
MAN 5L21/31DF-M	kW	1,000	950	1,000	950
MAN 6L21/31DF-M	kW	1,320	1,255	1,320	1,255
MAN 7L21/31DF-M	kW	1,540	1,465	1,540	1,465
MAN 8L21/31DF-M	kW	1,760	1,675	1,760	1,675
MAN 9L21/31DF-M	kW	1,980	1,880	1,980	1,880



Last updated November 2023

General

- Engine cycle: four-stroke
- No. of cylinders: 5, 6, 7, 8, 9
- Bore: 210 mm Stroke: 310 mm
- Swept volume per cyl: 10.74 dm³

Fuel consumption at 85 % MCR

- SFOC: 183 g/kWh at 85% load
- SFOC for part-load-optimized version: 180 g/kWh at 75% load

Cylinder output (MCR)

- At 900/1000 rpm
 220 kW/cyl for 6-9 cylinders
 (200 kW/cyl for 5 cylinders)
- Power-to-weight ratio: 18.4 – 22.5 kg/kW

Compliance with emission regulations

- IMO Tier II

- IMO Tier III (with MAN SCR)

Main features

Turbocharging system

 High efficiency constant pressure MAN TCR series exhaust turbocharging system jet assist for improved load response and start up time

Engine automation and control

 MAN in-house developed engine attached safety and control system MAN SaCoS

Fuel system

- Conventional main injection system
- Methanol Port Injection acc to IGF code
- Fuel injection system adjusted for lowest fuel consumption while meeting IMO Tier II emission limits
 Cooling system
- 1-string high and low temperature
- cooling water systems
 Starting system
- Pressurized air starter (turbine type)

Engine mounting

 Common base frame for engine and alternator with integrated lube oil service tank and resilient mounting

400

Engine design

- "Pipeless engine" design
- Cooling water/lube oil pumps, thermostatic valves integrated in the front-end box

Optional equipment

 100 % PTO on front-end with build-in bearing enable fire-fighting equipment (Fi-Fi)

MCR = Maximum continuous rating SCR = Selective catalytic reduction SFOC = Specific fuel oil consumption

> MAN Energy Solutions 2450 Copenhagen SV, Denmark P + 45 33 85 11 00 F + 45 33 85 10 49 info-cph@man-es.com www.man-es.com

All data provided in this document is non-binding. This data serves informational purposes only and is not guaranteed in any way. Depending on the subsequent specific individual projects, the relevant data may be subject to changes and will be assessed and determined individually for each project. This will depend on the particular characteristics of each individual project, especially specific site and operational conditions. Copyright © MAN Energy Solutions. D2366721 Printed in Germany GKM-AUG-23110